TOSHIBA THYRISITOR SILICON PLANAR TYPE

SF5G42,SF5J42

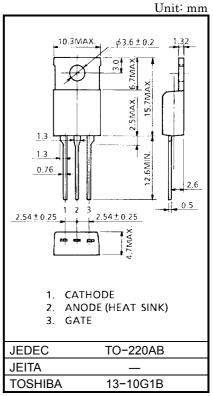
MEDIUM POWER CONTROL APPLICATIONS

•	Repetitive Peak Off-State Voltage	: V _{DRM} = 400, 600V
	Repetitive Peak Reverse Voltage	$V_{\rm RRM} = 400, 600 {\rm V}$

- Average On–State Current $: I_{T(AV)} = 5A$
- JEDEC TO-220AB Package.

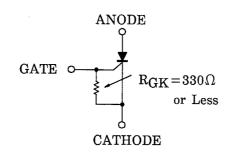
MAXIMUM RATINGS

CHARACTER	STIC	SYMBOL	RATING	UNIT	
Repetitive Peak Off-State Voltage and Repetitive Peak	SF5G42	V _{DRM}	400	V	
Reverse Voltage (RGK = 330Ω)	SF5J42	V _{RRM}	600	v	
Non-Repetitive Peak Reverse Voltage (Non-Repetitive<5ms,	SF5G42	Vaar	500	V	
$T_j = 0 \sim 125^{\circ}C,$ RGK = 330 Ω)	SF5J42	V _{RSM}	720	v	
Average On-State Curr (Half Sine Waveform To		I _{T (AV)}	5	А	
R.M.S On-State Curren	ıt	I _{T (RMS)}	7.8	А	
Peak One Cycle Surge On-State Current (Non-Repetitive)		le e u	80 (50Hz)	A	
		ITSM	88 (60Hz)		
I ² t Limit Value		l ² t	32	A ² s	
Peak Gate Power Dissip	oation	P _{GM}	0.5	W	
Average Gate Power Di	ssipation	P _{G (AV)}	0.05	W	
Peak Forward Gate Vol	tage	V _{FGM}	5	V	
Peak Reverse Gate Vol	tage	V _{RGM}	-5	V	
Peak Forward Gate Cur	rent	I _{GM}	200	mA	
Junction Temperature		Tj	-40~125	°C	
Storage Temperature R	ange	T _{stg}	-40~125	°C	



Weight: 2g

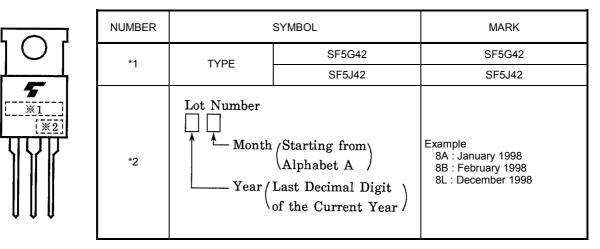
Note: Should be used with gate resistance as follows.



ELECTRICAL CHARACTERISTICS (Ta = 25°C)

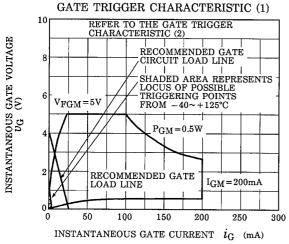
CHARACTERISTIC	SYMBOL	TEST CONDITION	MIN	TYP.	MAX	UNIT
Repetitive Peak Off-State Current and Repetitive Peak Reverse Current	I _{DRM} I _{RRM}	V _{DRM} = V _{RRM} = Rated T _j = 125°C, R _{GK} = 330Ω	_	_	2	mA
Peak On-State Voltage	V _{TM}	I _{TM} = 15A		_	1.6	V
Gate Trigger Voltage	V _{GT}	$V_{D} = 6V, R_{I} = 100\Omega$	_	_	0.8	V
Gate Trigger Current	I _{GT}	R _{GK} = 330Ω		_	200	μA
Gate Non-Trigger Voltage	V _{GD}	V _D = Rated × 2 / 3, Tc = 125°C	0.2	_	_	V
tical Rate of Rise of Off-State Voltage dv / dt V_{DRM} = Rated × 2 / 3, Tc = 75°C R_{GK} = 330 Ω , Exponential Rise		V_{DRM} = Rated × 2 / 3, Tc = 75°C R _{GK} = 330Ω, Exponential Rise	_	50	_	V / µs
Holding Current	Ι _Η	R _L = 100Ω, R _{GK} = 330Ω	_	4	—	mA
Thermal Resistance	R _{th (j−c)}	Junction to Case	_	—	3	°C/W

MARKING

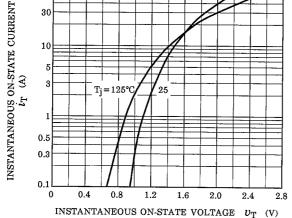


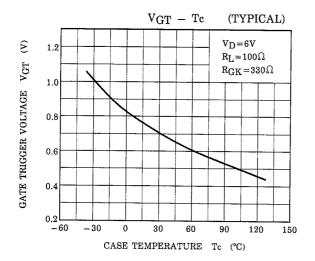
50

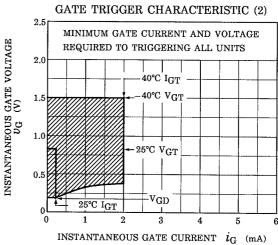
30

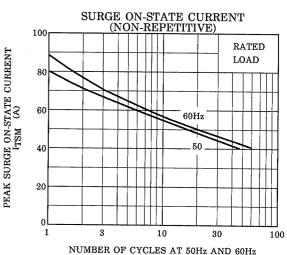


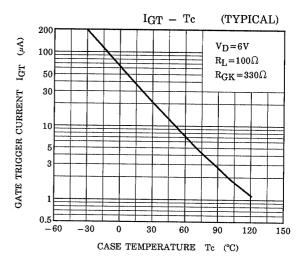
$i_{\rm T}$ – $v_{\rm T}$



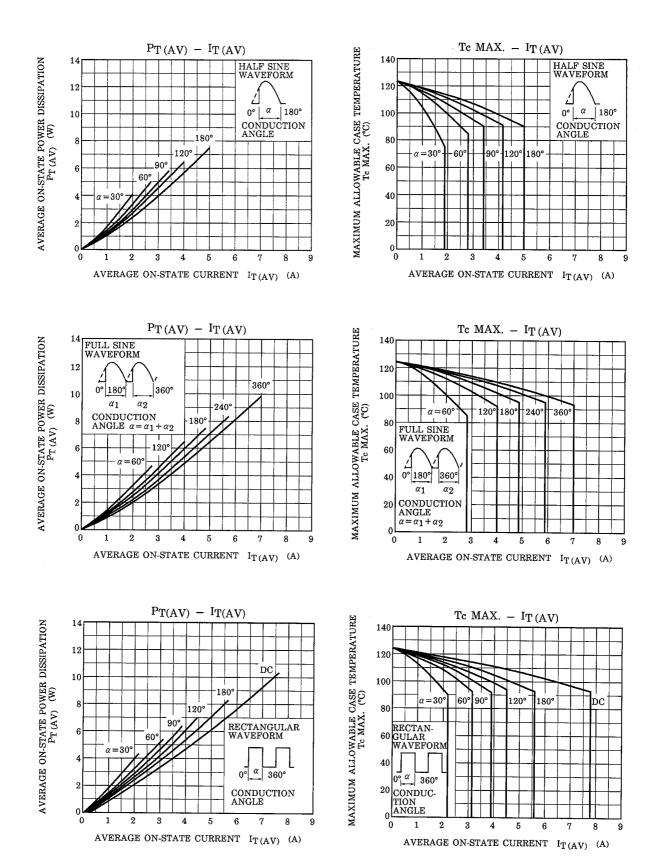




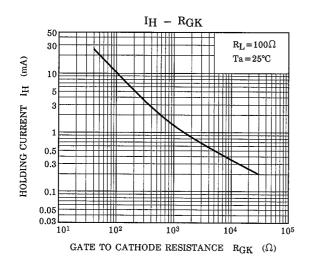


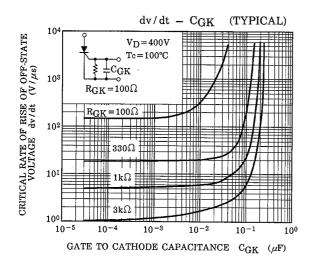


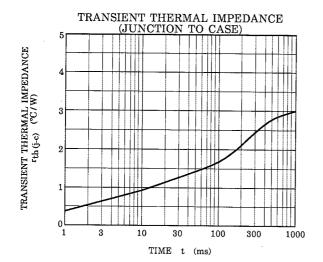
TOSHIBA

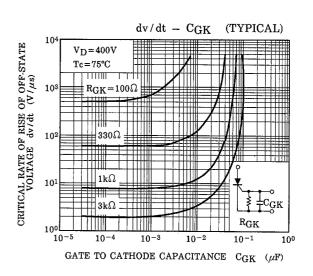


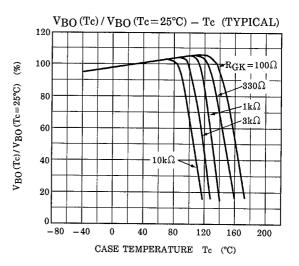
TOSHIBA











RESTRICTIONS ON PRODUCT USE

- TOSHIBA is continually working to improve the quality and reliability of its products. Nevertheless, semiconductor devices in general can malfunction or fail due to their inherent electrical sensitivity and vulnerability to physical stress. It is the responsibility of the buyer, when utilizing TOSHIBA products, to comply with the standards of safety in making a safe design for the entire system, and to avoid situations in which a malfunction or failure of such TOSHIBA products could cause loss of human life, bodily injury or damage to property.
 In developing your designs, please ensure that TOSHIBA products are used within specified operating ranges as set forth in the most recent TOSHIBA products specifications. Also, please keep in mind the precautions and conditions set forth in the "Handling Guide for Semiconductor Devices," or "TOSHIBA Semiconductor Reliability Handbook" etc..
- The TOSHIBA products listed in this document are intended for usage in general electronics applications (computer, personal equipment, office equipment, measuring equipment, industrial robotics, domestic appliances, etc.). These TOSHIBA products are neither intended nor warranted for usage in equipment that requires extraordinarily high quality and/or reliability or a malfunction or failure of which may cause loss of human life or bodily injury ("Unintended Usage"). Unintended Usage include atomic energy control instruments, airplane or spaceship instruments, transportation instruments, traffic signal instruments, combustion control instruments, medical instruments, all types of safety devices, etc.. Unintended Usage of TOSHIBA products listed in this document shall be made at the customer's own risk.
- The information contained herein is presented only as a guide for the applications of our products. No responsibility is assumed by TOSHIBA CORPORATION for any infringements of intellectual property or other rights of the third parties which may result from its use. No license is granted by implication or otherwise under any intellectual property or other rights of TOSHIBA CORPORATION or others.
- The information contained herein is subject to change without notice.