TOSHIBA THYRISTOR SILICON PLANAR TYPE

SF3GZ47,SF3JZ47

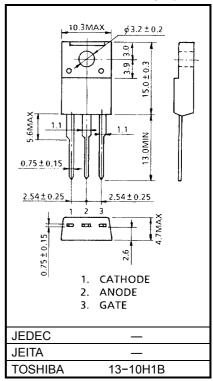
MEDIUM POWER CONTROL APPLICATIONS

•	Repetitive Peak Off-State Voltage	:	VDRM = 400, 600V
	Repetitive Peak Reverse Voltage	:	$V_{RRM} = 400, 600V$

- Average On–State Current
- : IT (AV) = 3A
- Isolation Voltage
- : $V_{Isol} = 1500V AC$



CHARACTERIST	SYMBOL	RATING	UNIT		
Repetitive Peak Off-State Voltage and	SF3GZ47	V _{DRM}	400	V	
Repetitive Peak Reverse Voltage	SF3JZ47	V _{RRM}	600	v	
Non-Repetitive Peak Reverse Voltage	SF3GZ47	V _{RSM}	500	V	
(Non−Repetitive < 5ms, T _j = 0~125°C)	SF3JZ47		720	v	
Average On-State Current (Half Sine Waveform Tc =	I _{T (AV)}	3	A		
R.M.S On-State Current	I _{T (RMS)}	4.7	А		
Peak One Cycle Surge On-State Current (Non-Repetitive)		ITSM	50 (50Hz)	А	
			55 (60Hz)		
I ² t Limit Value	l ² t	12.5	A ² s		
Critical Rate of Rise of On- Current	di / dt	100	Α / μs		
Peak Gate Power Dissipat	P _{GM}	5	W		
Average Gate Power Dissi	P _{G (AV)}	0.5	W		
Peak Forward Gate Voltag	V _{FGM}	10	V		
Peak Reverse Gate Voltag	V _{RGM}	-5	V		
Peak Forward Gate Currer	I _{GM}	2	А		
Junction Temperature	Tj	-40~125	°C		
Storage Temperature Ran	T _{stg}	-40~150	°C		
Isolation Voltage (AC, t = 1	V _{Isol}	1500	V		



Weight: 1.7g

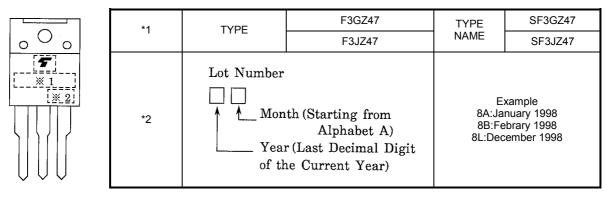
Note 1: di / dt Test Condition, V_DRM = 0.5 × Rated, $I_{TM} \le 12A$, $t_{gw} \ge 10\mu s$, $t_{gr} \le 250$ ns, $i_{gp} = I_{GT} \times 2.0$

Unit: mm

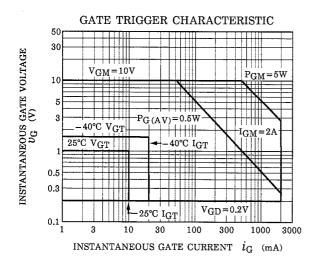
ELECTRICAL CHARACTERISTICS (Ta = 25°C)

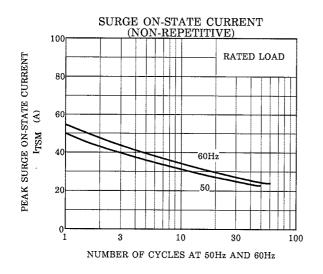
CHARACTERISTIC	SYMBOL	TEST CONDITION	MIN	TYP.	MAX	UNIT
Repetitive Peak Off-State Current and IDRM VDRM = VRRM = Rated Repetitive Peak Reverse Current IRRM VDRM = VRRM = Rated			_	10	μA	
Peak On-State Voltage	V _{TM}	I _{TM} = 12A		—	1.5	V
Gate Trigger Voltage	V _{GT}	$V_{D} = 6V, R_{I} = 10\Omega$	_	_	1.0	V
Gate Trigger Current	I _{GT}	$v_{\rm D} = 0v, R_{\rm L} = 10\Omega$		_	10	mA
Gate Non-Trigger Voltage	V _{GD}	V _D = Rated × 2 / 3, Tc = 125°C	0.2	_		V
Critical Rate of Rise of Off-State Voltage	dv / dt	V _{DRM} = Rated, Tc = 125°C Exponential Rise	_	50	_	V / µs
Holding Current	Ι _Η	V _D = 6V, I _{TM} = 1A		_	40	mA
Latching Current	۱L	V _D = 6V, f = 50Hz, t _{gw} = 50µs i _G = 30mA	_	_	50	mA
Thermal Resistance	R _{th (j−c)}	Junction to Case	_	_	4.5	°C/W

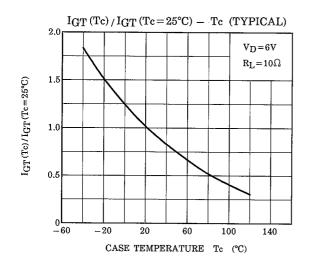
MARKING

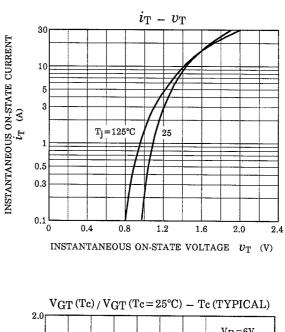


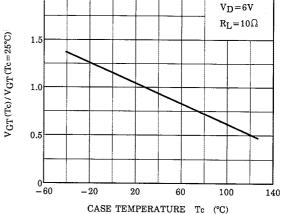
TOSHIBA

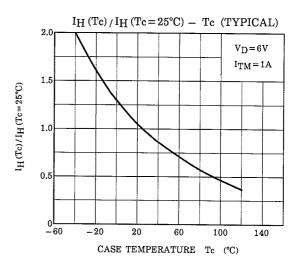




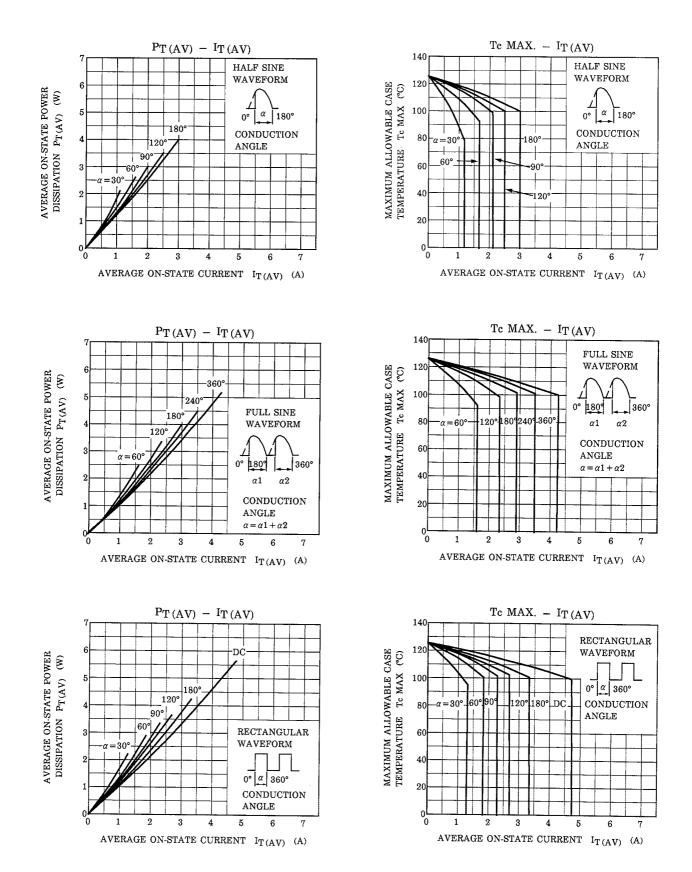




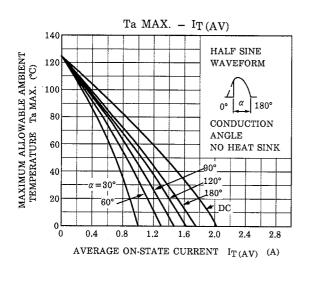


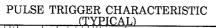


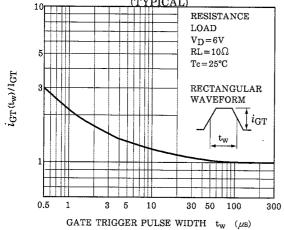
TOSHIBA

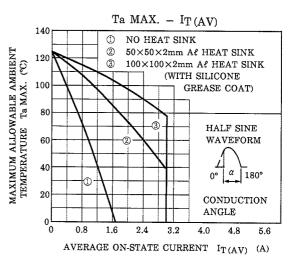


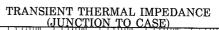
TOSHIBA

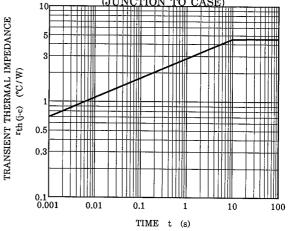












RESTRICTIONS ON PRODUCT USE

Handbook" etc.,

- TOSHIBA is continually working to improve the quality and reliability of its products. Nevertheless, semiconductor devices in general can malfunction or fail due to their inherent electrical sensitivity and vulnerability to physical stress. It is the responsibility of the buyer, when utilizing TOSHIBA products, to comply with the standards of safety in making a safe design for the entire system, and to avoid situations in which a malfunction or failure of such TOSHIBA products could cause loss of human life, bodily injury or damage to property.
 In developing your designs, please ensure that TOSHIBA products are used within specified operating ranges as set forth in the most recent TOSHIBA products specifications. Also, please keep in mind the precautions and conditions set forth in the "Handling Guide for Semiconductor Devices," or "TOSHIBA Semiconductor Reliability
- The TOSHIBA products listed in this document are intended for usage in general electronics applications (computer, personal equipment, office equipment, measuring equipment, industrial robotics, domestic appliances, etc.). These TOSHIBA products are neither intended nor warranted for usage in equipment that requires extraordinarily high quality and/or reliability or a malfunction or failure of which may cause loss of human life or bodily injury ("Unintended Usage"). Unintended Usage include atomic energy control instruments, airplane or spaceship instruments, transportation instruments, traffic signal instruments, combustion control instruments, medical instruments, all types of safety devices, etc.. Unintended Usage of TOSHIBA products listed in this document shall be made at the customer's own risk.
- The information contained herein is presented only as a guide for the applications of our products. No responsibility is assumed by TOSHIBA CORPORATION for any infringements of intellectual property or other rights of the third parties which may result from its use. No license is granted by implication or otherwise under any intellectual property or other rights of TOSHIBA CORPORATION or others.
- The information contained herein is subject to change without notice.