Unit: mm

U30GWJ2C53C

Switching Mode Power Supply Application Converter&Chopper Application

- Repetitive peak reverse voltage: V_{RRM} = 40 V
- Average output recified current: IO = 30 A
- Power surface mount device for thin flat package. <u>"TFP"</u> (Toshiba package name)

Maximum Ratings (Ta = 25°C)

Characteristics	Symbol	Rating	Unit	
Repetitive peak reverse voltage	V_{RRM}	40	V	
Repetitive peak reverse surge voltage (Note1)	V _{RRSM}	48	V	
Average output recified current	IO	30	Α	
Peak one cycle surge forward current	I _{ESM}	300 (50 Hz)	Α	
(non-repetitive, sine wave)	IFSM	330 (60 Hz)	^	
Junction temperature	Tj	-40 to 125	°C	
Storage temperature range	T _{stg}	-40 to 150	°C	

Note1: Pulse width (tw) \leq 500 ns, duty (tw/T) \leq 1/25

9.2 Max 7.0 ± 0.2 1.0 ± 0.2 1.0 ± 0.2 3.6 ± 0.2 1.0 ± 0.2 1.0 ± 0.2 3.6 ± 0.2 4.1.0 ± 0.2 1.0 ± 0.2 3.6 ± 0.2 4.1.0 ± 0.2 1.0 ± 0.2 3.6 ± 0.2 4.1.0 ± 0.2 1.0 ± 0.2 3.6 ± 0.2 4.1.0 ± 0.2 1.0 ± 0.2 3.6 ± 0.2 4.1.0 ± 0.2 1.0 ± 0.2 3.6 ± 0.2 4.1.0 ± 0.2 1.0 ± 0.2 3.6 ± 0.2 4.1.0 ± 0.2 1.0 ± 0.2 3.6 ± 0.2 4.1.0 ± 0.2 1.0 ± 0.2 3.6 ± 0.2 4.1.0 ± 0.2 1.0 ± 0.2 3.6 ± 0.2 4.1.0 ± 0.2 1.0 ± 0.2 3.6 ± 0.2 4.1.0 ± 0.2 1.0 ± 0.2 3.6 ± 0.2 4.1.0 ± 0.2 1.0 ± 0.2 3.6 ± 0.2 4.1.0 ± 0.2 1.0 ± 0.2 3.6 ± 0.2 4.1.0 ± 0.2 1.0 ± 0.2 3.6 ± 0.2 4.1.0 ± 0.2 1.0 ± 0.2 3.6 ± 0.2 4.1.0 ± 0.2 1.0 ± 0.2 3.6 ± 0.2 4.1.0 ± 0.2 1.0 ± 0.2 3.6 ± 0.2 4.1.0

Weight: 0.74 g (typ.)

Polarity

JEDEC JEITA TOSHIBA



12-9B1A

*: Common Terminal

Handling Precaution

Schottky barrier diodes are having large-reverse-current-leakage characteristic compare to other rectifier products. This current leakage and not proper operating temperature or voltage may cause thermal runaway. Please take forward and reverse loss into consideration when you design.

1

2003-02-17

Electrical Characteristics (Ta = 25°C)

Characteristics	Symbol	Test Condition	Min	Тур.	Max	Unit
Peak forward voltage	V_{FM}	I _{FM} = 15 A	_	_	0.55	V
Repetitive peak reverse current	I _{RRM}	V _{RRM} = 40 V		_	15	mA
Junction Capacitance	Cj	V _R = 10 V, f = 1.0 MHz	_	660	_	pF
Thermal resistance	R _{th (j-c)}	DC Total, Junction to Case		_	1.2	°C/W

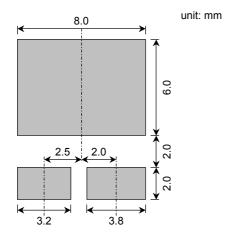
Note2: V_{FM} , I_{RRM} , C_j : A value of one cell.

Marking

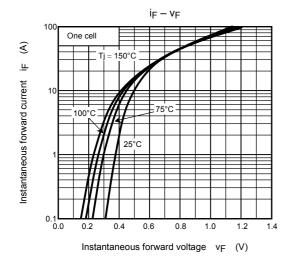


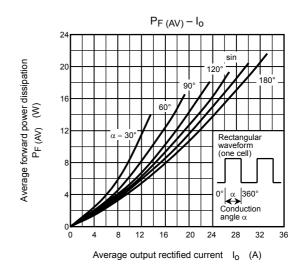
※ 1	MARK	30GWJ2C	TYPE	U30GWJ2C53C			
※ 2	С						
※ 3	Lot Number						

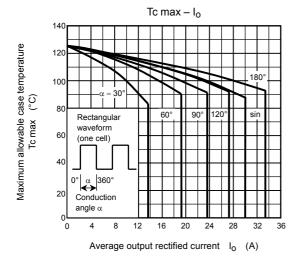
Standard Soldering Pad

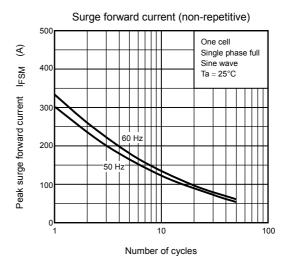


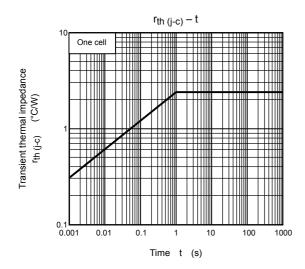
2

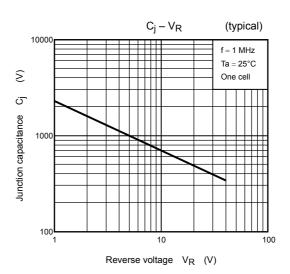


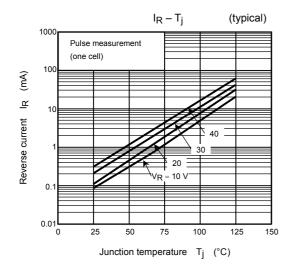


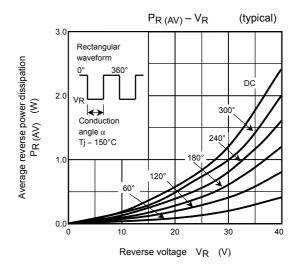












4 2003-02-17

RESTRICTIONS ON PRODUCT USE

000707EAA

- TOSHIBA is continually working to improve the quality and reliability of its products. Nevertheless, semiconductor devices in general can malfunction or fail due to their inherent electrical sensitivity and vulnerability to physical stress. It is the responsibility of the buyer, when utilizing TOSHIBA products, to comply with the standards of safety in making a safe design for the entire system, and to avoid situations in which a malfunction or failure of such TOSHIBA products could cause loss of human life, bodily injury or damage to property. In developing your designs, please ensure that TOSHIBA products are used within specified operating ranges as set forth in the most recent TOSHIBA products specifications. Also, please keep in mind the precautions and conditions set forth in the "Handling Guide for Semiconductor Devices," or "TOSHIBA Semiconductor Reliability Handbook" etc..
- The TOSHIBA products listed in this document are intended for usage in general electronics applications (computer, personal equipment, office equipment, measuring equipment, industrial robotics, domestic appliances, etc.). These TOSHIBA products are neither intended nor warranted for usage in equipment that requires extraordinarily high quality and/or reliability or a malfunction or failure of which may cause loss of human life or bodily injury ("Unintended Usage"). Unintended Usage include atomic energy control instruments, airplane or spaceship instruments, transportation instruments, traffic signal instruments, combustion control instruments, medical instruments, all types of safety devices, etc.. Unintended Usage of TOSHIBA products listed in this document shall be made at the customer's own risk.
- The information contained herein is presented only as a guide for the applications of our products. No
 responsibility is assumed by TOSHIBA CORPORATION for any infringements of intellectual property or other
 rights of the third parties which may result from its use. No license is granted by implication or otherwise under
 any intellectual property or other rights of TOSHIBA CORPORATION or others.
- The information contained herein is subject to change without notice.