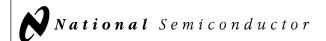
MM5034,MM5035

MM5034 MM5035 Octal 80-Bit Static Shift Register



Literature Number: SNOS574A



MM5034/MM5035 Octal 80-Bit Static Shift Register

General Description

The MM5034 octal 80-bit shift register is a monolithic MOS integrated circuit utilizing N-channel low threshold enhancement mode and ion-implanted depletion mode devices.

The MM5034 is designed for use in computer display peripherals. All inputs and outputs are TTL compatible. The clocks and recirculate logic are internal to reduce system component count, and TRI-STATE® output buffers provide bus interface. Because of its N-channel characteristics, single 5V power supply operation is required.

Simple interface to the NSC CRT DP8350 controller and character generator to incorporate an entire CRT terminal is feasible with the MM5034.

The MM5034 is available in a 22-lead dual-in-line package.

The MM5035 is a 20-pin version of the MM5034 with the TRI-STATE output select feature omitted, for a simple data in/data out operation.

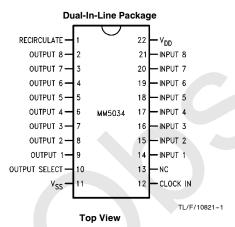
Features

- Single 5V power supply
- Internal clocks
- High speed and static operation
- TRI-STATE output buffer
- Recirculate and outut select independent
- TTL compatible

Applications

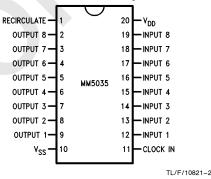
- CRT displays
- Computer peripherals

Connection Diagrams



Order Number MM5034N See NS Package Number N22A

Dual-In-Line Package



Top View

Order Number MM5035N See NS Package Number N20A

TRI-STATE® is a registered trademark of National Semiconductor Corporation.

Absolute Maximum Ratings

If Military/Aerospace specified devices are required, please contact the National Semiconductor Sales Office/Distributors for availability and specifications.

 $\begin{array}{cc} \text{Supply Voltage} & 7 \, \text{V}_{\text{DC}} \\ \text{Input Voltage} & 7 \, \text{V}_{\text{DC}} \end{array}$

Power Dissipation 750 mW Storage Temperature Range $-65^{\circ}\text{C to} + 150^{\circ}\text{C}$ Lead Temperature (Soldering, 10 sec.) 300°C

Electrical Characteristics $V_{DD}=5V\,\pm\,5\%, T_{A}=0^{o}C$ to $+70^{o}C$

Parameter	Conditions	Min	Тур	Max	Units
Clock Input					
Logical "1" Input Voltage		2.2			V
Logical "0" Input Voltage				0.8	V
Data and Control Inputs					
Logical "1" Input Voltage		2.2			V
Logical "0" Input Voltage	+			0.8	V
Data, Clock and Control Inputs					
Logical "1" Input Current	$V_{IN} = 5V$			5.0	μΑ
Input Capacitance	$V_{IN} = 2.5V$		5.0	8.0	pF
Outputs					
Logical "1" Output Voltage	Ι _{ΟUT} = 100 μΑ	2.4	2.8		V
Logical "0" Output Voltage	$I_{OUT} = 1.6 \text{ mA}$		0.25	0.4	V
TRI-STATE Output Current	$V_{OUT} = 5V$			-5.0	μΑ
	$V_{OUT} = 0V$			5.0	μΑ
Supply Current			60	90	mA
Timing					
Clock Frequency		0		3.0	MHz
Clock Pulse Width High	(Figure 1)	125		10,000	ns
Clock Pulse Width Low	(Note 1)	125		∞	ns
Output Rise and Fall Time (t _r , t _f)	(Figure 1)		40	50	ns
Set-Up Time	(Figure 1)	100			ns
Hold Time	(Figure 1)	0			ns
Output Enable Time	(Figure 1)			185	ns
Output Disable Time	(Figure 1)			185	ns
Clock Rise and Fall Time	(Figure 1)			5.0	μs
Output Delay, (t _{PD})			80	185	ns

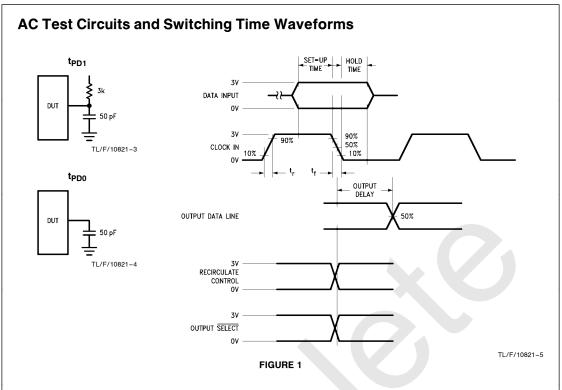
Note 1: The clock input must be a low level for DC storage. Minimum width assumes 10 ns t_r and t_f.

Recirculate and TRI-STATE Operation

Recirculate is used to maintain data in the shift register after it has been loaded. While the shift register is being loaded, Recirculate must be at a logical "0". When the loading is completed, Recirculate should be brought to a logical "1". This disables the data input and feeds the output of the last

shift cell back to the input of the first shift cell for each of the 8 registers.

For the output to be in the TRI-STATE mode output-select should be at the logical "1" level.



Typical Application

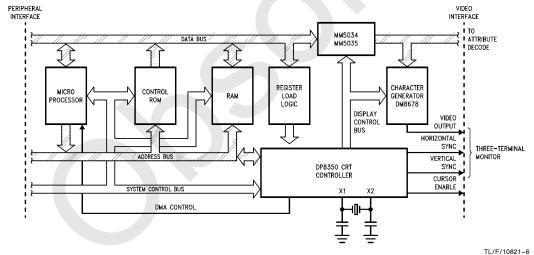
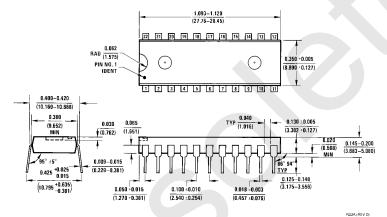


FIGURE 2. CRT System Diagram Using the MM5034, MM5035 as a Line Buffer with DMA

Physical Dimensions inches (millimeters) 20 19 18 17 16 15 14 13 12 11 0.032 ±0.005 20 19 (0.813±0.127) RAD PIN NO. 1 IDENT \odot (6.604 = 0.127) 0.280 (7.112) MIN 1 2 3 4 5 6 7 8 9 10 0.090 OPTION 2 (7.620-8.128) 0.060 NOM (1.524) 0.130 0.005 (3.302 0.127) 0.065 (1.016) TYP (1.651) 0.145-0.200 (3.683-5.080) 0.009-0.015 (0.229-0.381) TYP 0.060±0.005 0.018 ± 0.003 (1.524 ± 0.127) (0.457 ± 0.076) 0.325 +0.040 -0.015

20-Lead Molded Dual-In-Line Package (N) Order Number MM5035N NS Package Number N20A



22-Lead Molded Dual-In-Line Package (N) Order Number MM5034N NS Package Number N22A

LIFE SUPPORT POLICY

(8.255 +1.016)

NATIONAL'S PRODUCTS ARE NOT AUTHORIZED FOR USE AS CRITICAL COMPONENTS IN LIFE SUPPORT DEVICES OR SYSTEMS WITHOUT THE EXPRESS WRITTEN APPROVAL OF THE PRESIDENT OF NATIONAL SEMICONDUCTOR CORPORATION. As used herein:

- 1. Life support devices or systems are devices or systems which, (a) are intended for surgical implant into the body, or (b) support or sustain life, and whose failure to perform, when properly used in accordance with instructions for use provided in the labeling, can be reasonably expected to result in a significant injury to the user.
- 2. A critical component is any component of a life support device or system whose failure to perform can be reasonably expected to cause the failure of the life support device or system, or to affect its safety or effectiveness.



National Semiconductor National Semiconducto Corporation 1111 West Bardin Road Arlington, TX 76017 Tel: 1(800) 272-9959 Fax: 1(800) 737-7018

National Semiconductor Europe

Fax: (+49) 0-180-530 85 86 Fax: (+49) U-18U-35U oo oo Email: onjwege etevm2.nsc.com Deutsch Tel: (+49) 0-180-530 85 85 English Tei: (+49) 0-180-532 78 32 Français Tel: (+49) 0-180-532 93 58 Italiano Tel: (+49) 0-180-534 16 80

National Semiconductor Hong Kong Ltd.
13th Floor, Straight Block,
Ocean Centre, 5 Canton Rd. Tsimshatsui, Kowloon

Hong Kong Tel: (852) 2737-1600 Fax: (852) 2736-9960

National Semiconductor Japan Ltd.
Tel: 81-043-299-2309
Fax: 81-043-299-2408

IMPORTANT NOTICE

Texas Instruments Incorporated and its subsidiaries (TI) reserve the right to make corrections, modifications, enhancements, improvements, and other changes to its products and services at any time and to discontinue any product or service without notice. Customers should obtain the latest relevant information before placing orders and should verify that such information is current and complete. All products are sold subject to TI's terms and conditions of sale supplied at the time of order acknowledgment.

TI warrants performance of its hardware products to the specifications applicable at the time of sale in accordance with TI's standard warranty. Testing and other quality control techniques are used to the extent TI deems necessary to support this warranty. Except where mandated by government requirements, testing of all parameters of each product is not necessarily performed.

TI assumes no liability for applications assistance or customer product design. Customers are responsible for their products and applications using TI components. To minimize the risks associated with customer products and applications, customers should provide adequate design and operating safeguards.

TI does not warrant or represent that any license, either express or implied, is granted under any TI patent right, copyright, mask work right, or other TI intellectual property right relating to any combination, machine, or process in which TI products or services are used. Information published by TI regarding third-party products or services does not constitute a license from TI to use such products or services or a warranty or endorsement thereof. Use of such information may require a license from a third party under the patents or other intellectual property of the third party, or a license from TI under the patents or other intellectual property of TI.

Reproduction of TI information in TI data books or data sheets is permissible only if reproduction is without alteration and is accompanied by all associated warranties, conditions, limitations, and notices. Reproduction of this information with alteration is an unfair and deceptive business practice. TI is not responsible or liable for such altered documentation. Information of third parties may be subject to additional restrictions.

Resale of TI products or services with statements different from or beyond the parameters stated by TI for that product or service voids all express and any implied warranties for the associated TI product or service and is an unfair and deceptive business practice. TI is not responsible or liable for any such statements.

TI products are not authorized for use in safety-critical applications (such as life support) where a failure of the TI product would reasonably be expected to cause severe personal injury or death, unless officers of the parties have executed an agreement specifically governing such use. Buyers represent that they have all necessary expertise in the safety and regulatory ramifications of their applications, and acknowledge and agree that they are solely responsible for all legal, regulatory and safety-related requirements concerning their products and any use of TI products in such safety-critical applications, notwithstanding any applications-related information or support that may be provided by TI. Further, Buyers must fully indemnify TI and its representatives against any damages arising out of the use of TI products in such safety-critical applications.

TI products are neither designed nor intended for use in military/aerospace applications or environments unless the TI products are specifically designated by TI as military-grade or "enhanced plastic." Only products designated by TI as military-grade meet military specifications. Buyers acknowledge and agree that any such use of TI products which TI has not designated as military-grade is solely at the Buyer's risk, and that they are solely responsible for compliance with all legal and regulatory requirements in connection with such use.

TI products are neither designed nor intended for use in automotive applications or environments unless the specific TI products are designated by TI as compliant with ISO/TS 16949 requirements. Buyers acknowledge and agree that, if they use any non-designated products in automotive applications, TI will not be responsible for any failure to meet such requirements.

Following are URLs where you can obtain information on other Texas Instruments products and application solutions:

Products Applications

Audio www.ti.com/audio Communications and Telecom www.ti.com/communications **Amplifiers** amplifier.ti.com Computers and Peripherals www.ti.com/computers dataconverter.ti.com Consumer Electronics www.ti.com/consumer-apps **Data Converters DLP® Products** www.dlp.com **Energy and Lighting** www.ti.com/energy DSP dsp.ti.com Industrial www.ti.com/industrial Clocks and Timers www.ti.com/clocks Medical www.ti.com/medical Interface interface.ti.com Security www.ti.com/security

Logic Space, Avionics and Defense <u>www.ti.com/space-avionics-defense</u>

Power Mgmt power.ti.com Transportation and Automotive www.ti.com/automotive
Microcontrollers microcontroller.ti.com Video and Imaging www.ti.com/video

RFID <u>www.ti-rfid.com</u>
OMAP Mobile Processors www.ti.com/omap

Wireless Connectivity www.ti.com/wirelessconnectivity

TI E2E Community Home Page <u>e2e.ti.com</u>